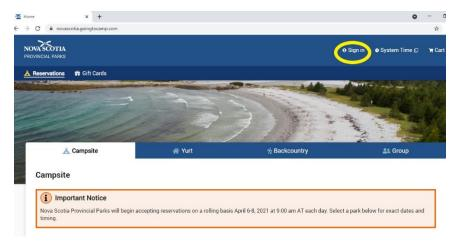
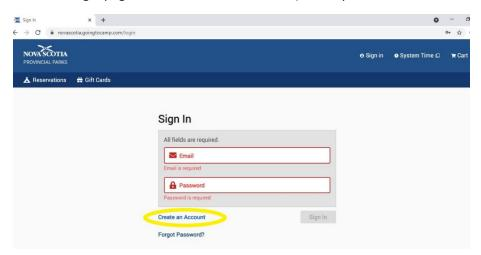
How to create an account for booking a campsite at Nova Scotia Provincial Parks

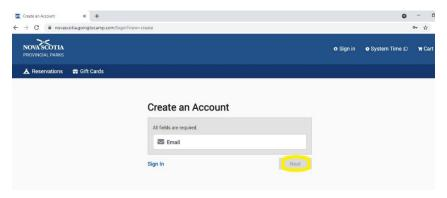
1. Go to the reservation service website and **click Sign in** in the top right of your screen.



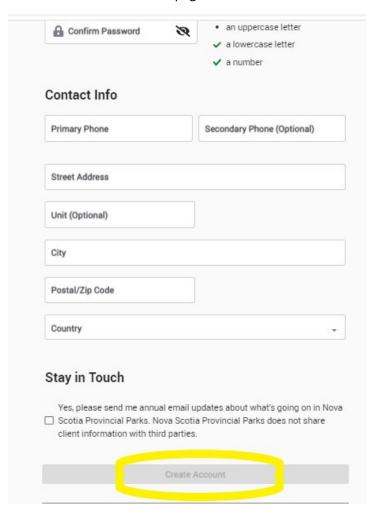
2. On the login page, select create an account, (All campers must create a new account for 2021)



3. On the create an account page, enter your email address and click next.



4. Create your password and enter your details. Once you have filled in all required fields, **click create account** at the bottom of the page.



5. Once you have successfully set up your account, you will be on the My Account page. You will receive a confirmation email once your account has been created. If you do not see the email, please check your junk mail.

